

LIS-WHT-71951BIUF

SPECIFICATION DATA SHEET

DD	ICT	DET	Λ 11 6	

PRODUCT DETAILS							
Manufacturer :	Manufacturer : Artize		Wall hung WC (water closet)				
Range	nge Linea		Regular, Dual & I Flush advantages				
Colour:	White	Material:	Ceramic - Vitreous China				
Outlet	Outlet Vertical		ASW/03/2018/42				
	Internal diameter of inlet halo (150.2 1 mm						

Technical Details: External diameter of inflet note \$\psi\$ 58 +2 -1

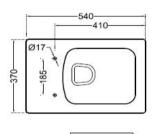
External diameter of outlet hole \$\psi\$ 100 +5 -2 mm

ARTICLE NAME: WALL HUNG WC

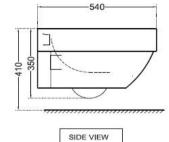


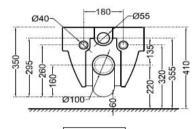


TECHNICAL DIMENSIONS



TOP VIEW





BACK VIEW

ALL DIMENSIONS ARE IN MM. (TOLERANCE ± 5 MM)

	PRODUCT DIMENSIONS					
Length (mm)	Width (mm)	Height (mm)	Net weight (kg)	l		
370	540	350	26.0	١		

USP

Exclusive Design, Open Rim WC with Blind Installation

ı	370	540	350	26.0				
I	ACCESSORIES PROVIDED							
I		UF soft clo	ose seat cover		LIS-WHT-71101			
I	Fixing kit				LES-WHT-1206			
I				ACESSORIE	S RECOMMENDED			
I	Rag bolt				ZPS-SNS-RB07			
Concealed cistern model no			istern model no		ICS_WHT_2400S 2400ES 2400WS			





CARE AND CLEANING GUIDELINES

- * Vitreous china sanitary ware products are fragile in nature and need to be handled with care (to avoid personal injury) at all times during its storage, handling, installation and use thereafter.
- \bigstar The product is heavy and it is recommended that two persons hold it while it is being fixed.
- ★ Carefully inspect the new product for damage before installation.
- ★ Risk of product damage. Over tightening may cause breakage or chipping of vitreous china.
- \bigstar Risk of external leakage. Do not lift or rock the bowl after placement.
- ★ Always test your cleaning solution on an inconspicuous area on the product before applying it to the entire surface.
- ★ Do not allow cleaners to sit or soak on the product.
- ★ Use a soft, dampened sponge or cloth to clean. Never use abrasive material like a bristle brush or scouring pad.
- \bigstar Wipe surfaces clean and rinse completely with water immediately after applying cleaners.
- ★ Clean Chrome, stainless steel surfaces once a week. Do not use cleaners containing chloride on chrome, stainless steel. If used, rinse the surface immediately to prevent corrosion.
- $m{\star}$ Wherever chrome plating is used on the products, use only warm water to clean and then dry with a soft cloth.

CERTIFICATION

Compliance: EN 997 :2012+A1:2015

Revision/Version

_	
L	C

22-Aug

Year

2019

PACKAGING DETAIL			LOADING PALLET DETAIL				
Length (mm)	Length (mm) Width (mm) Height (mm) Gross Weight(kg)		Length (mm)	Width (mm)	Height (mm)	No of pieces on pallet	
380	550	380	30	1140	1140	2285	16
J.P.							
Prepared By		Controlled By		Verified By		Approved By	
Designer		Quality control		Product Manager		Sanitaryware He	ad
Date							

Plotter Updated on Month